
TIPS For creating A poster




WWW.ABOLITION.FR

ENSEMBLE CONTRE LA PEINE DE MORT 69 RUE MICHELET 93100 MONTREUIL, FRANCE.

$\textbf{CHOOSING} \land \textbf{TECHNIQUE}$





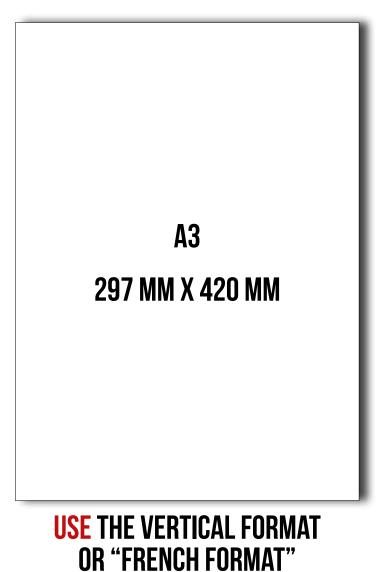





COLLAGE

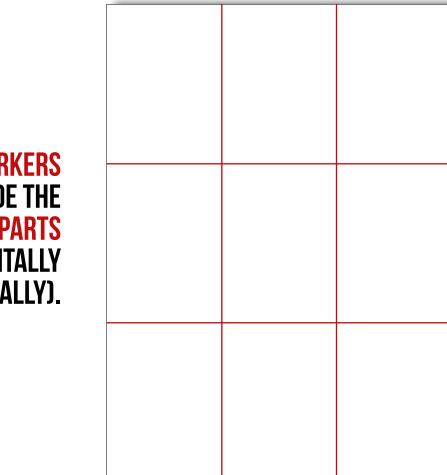


FORMAT










PLACE MARKERS TO DIVIDE THE POSTER INTO 3 PARTS (HORIZONTALLY AND VERTICALLY).

Т



THE **RULE OF THIRDS** (2)

THIS GRID WILL HELP YOU TO ORGANISE THE VARIOUS ELEMENTS OF YOUR POSTER TO GIVE BALANCE TO THE TYPESETTING.



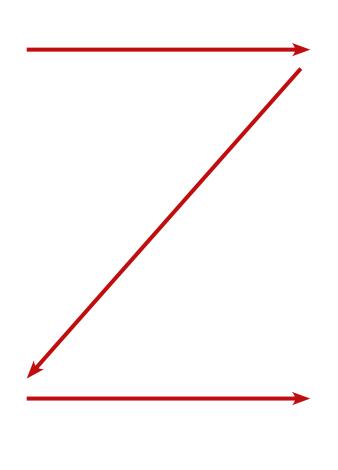
WHEN THIS RULE IS RESPECTED, IT GUARANTEES THAT A GRAPHIC CREATION IS BALANCED AND THAT IT WILL ATTRACT ATTENTION.



READING DIRECTION

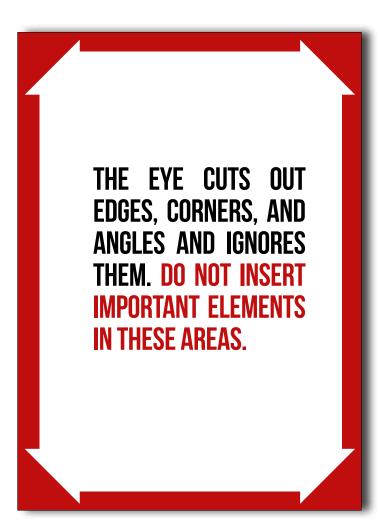
KEEP THE POSTER'S READING DIRECTION IN MIND TO ENSURE A POWERFUL CREATION OR TO HIGHLIGHT A CERTAIN ELEMENT ON THE POSTER.

Т







READABLE AREA



т

BREATHING SPACES







LEAVE EMPTY SPACES TO AVOID FEELING SUFFOCATED BY THE LAYOUT.



ASYMMETRY






GIVE MORE DYNAMISM TO YOUR CREATION BY FAVOURING ASYMMETRY.



CHOOSING COLOURS [1]



CHOOSE A Harmonious Colour Scheme

DO NOT USE MORE THAN THREE DIFFERENT COLOURS...

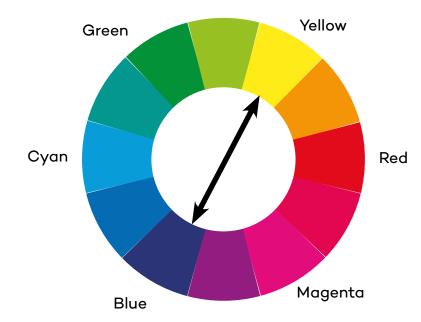
... BUT USE VARIOUS HUES.

Т

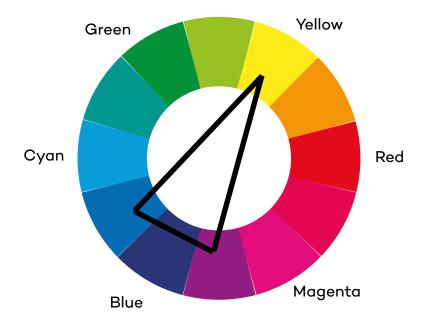


CHOOSING COLOURS [2]

YOU CAN USE THE COLOUR WHEEL TO CHOOSE YOUR COLOURS.







TO CHOOSE THREE HARMONIOUS COLOURS, JUST PICK A BASE COLOUR AND TRACE AN ISOSCELES TRIANGLE ON THE COLOUR WHEEL.



CHOOSING COLOURS [3]

BEAR IN MIND THE SIGNIFICANCE OF COLOURS. A FEW EXAMPLES:



WISDOM, MELANCHOLY, SERENITY, TRUTH...



ANGER, LOVE, DANGER, PROHIBITION, VIOLENCE...



DEATH, SORROW, VIOLENCE, MYSTERY...



Т

PURITY, INNOCENCE...



TEXT (1)

TEXT IS NOT MANDATORY BUT CAN COMPLEMENT GRAPHIC ELEMENTS.


DO NOT USE LONG SENTENCES — Use key words instead. Examples:

- ABOLITION NOW
- INJUSTICE
- NO TO THE DEATH PENALTY
- INNOCENT
- • •

PRIORITISE INFORMATION.



Example of a powerful poster without text / with text only





TEXT (2)

READABILITY - **SIZE** of the text. **BEWARE: LARGE** writing does not NECESSARILY INCREASE READABILITY. .

Use A **MAXIMUM** OF **THREE** different FONTS

UPPER OR lower case? BOLD OR NOT **?** VARY ACCORDING TO THE INFORMATION'S DEGREE OF PRIORITY.



т



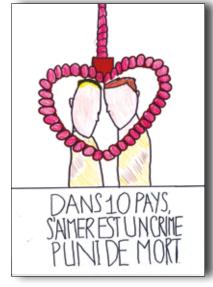
C GO STRAIGHT TO THE POINT

- MAKE YOUR MESSAGE UNDERSTANDABLE BY ALL
- LEAVE EMPTY SPACES
- Section Asymmetry to make your creation more dynamic
- KEEP YOUR WRITING NEAT
- USE ELEMENTS OF DIFFERENT SIZES TO GIVE DEPTH
- **PROOFREAD YOUR POSTER**



Example of a poster with neat writing.






Example of a poster which is straight to the point and respects the 2/3 – 1/3 rule.

Example of a poster with empty spaces:





Example of a poster giving an impression of depth.



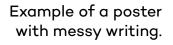


- OVERLOAD YOUR POSTER WITH TOO MANY ELEMENTS
- **USE TOO MANY DIFFERENT COLOURS**
- USE TOO MANY DIFFERENT FONTS
- PLACE IMPORTANT ELEMENTS ON THE EDGES OF THE POSTER OR IN ITS ANGLES
- **USE TEXT OR IMAGES THAT ARE TOO SMALL**
- **MAKE SPELLING MISTAKES**

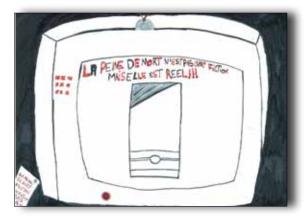
.



Example of a poster overloaded with too many different colours and elements.







Example of a poster with a spelling mistake and with the wrong orientation (horizontal instead of vertical).





Example of a poster on which the elements are too small (text and drawing).



USE YOUR IMAGINATION!

HERE ARE A FEW IDEAS YOU COULD CHOOSE FROM:

- JUVENILE OFFENDERS AND THE DEATH PENALTY
- INNOCENCE AND THE DEATH PENALTY
- THE DEATH PENALTY IS RACIST
- THE DEATH PENALTY IS HOMOPHOBIC
- THE DEATH PENALTY AFFECTS THE MOST VULNERABLE
- FAMILIES OF DEATH ROW PRISONERS
- 55 COUNTRIES ACROSS THE WORLD STILL EXECUTE



ALL OF THIS IS NOT SET IN STONE AND CAN BE QUESTIONED, THAT IS THE ROLE OF ART. However, to do so, one must first know its rules

AS GEORGES BRASSENS* SAID:

SHE HAD THE GIFT, IT'S TRUE, I MUST ADMIT, SHE POSSESSED THAT TOUCH OF GENIUS BUT WITHOUT TECHNIQUE, A GIFT IS NOTHING BUT A BAD HABIT**...

* FRENCH SINGER (1921-1981)** LE MAUVAIS SUJET REPENTI (THE REPENTANT BAD SEED)

